Hem Securit

BROKING | INVESTMENT BANKING | RESEARCH | DISTRIBUTION | DEPOSITORY | PMS

November 2023

1-Market Highlights:

Global market indexes had shown a great recovery and momentum in November, with the S&P 500 / Nasdaq Composite gained ~9%/10% MoM led by stabilized fed rate in FOMC meeting and better than expected corporate earnings of S&P 500 index. The Indian equities market was at comfortable position with positive global signs and stable fed rates. Nifty-50 gained over hefty 5.50% MoM. Indian economy is considered to be well positioned backed by healthy GDP growth rate. GDP growth for the second quarter of the fiscal has really surprised the markets at 7.6% YoY following the 7.8% YoY in the first quarter. This has been clearly driven by the acceleration in the manufacturing sector where the reported growth is 13.9% YoY. GDP growth in the September quarter has far exceeded the RBI's 6.5% estimate for the period, in spite of numerous international challenges brought on by geopolitical and economic unpredictability, a robust government drive for infrastructure spending is beneficial to the Indian economy.

Market performance (%)

INDEX	1M	3M	6M	1Y
NIFTY 50	5.2%	4.1%	8.0%	7.3%
SENSEX 30	4.5%	2.9%	6.4%	6.2%
NIFTY MIDCAP 150	9.8%	8.9%	26.9%	32.0%
NIFTY SMALLCAP 250	10.1%	12.2%	34.7%	37.3%
Source: NSE as of 30th No				Nov 2023

• FII/DII Activity

FIIs Infused 5795 crore during the month of November. We believe that this buying trend by FII would continue led by Stabilized FED rate and Strong GDP figures.

INR cr.*	1M	3M	6M	1Y
FII	5,795	-49,954	-29,402	-43,615
DII	12,762	58,181	86,472	1,81,716

Source: NSE *FII Cash

Global Market

Global markets witnessed strong recovery in November particularly driven by Stable US interest rates. The yield on the benchmark U.S.10-year Treasury now sits at 4.32%, down from a high of 4.92% earlier in the month. The 30-year yield declined over 11% and now sits at 4.49%.

INDEX	1M	3M	6M	1Y
DOW JONES	9.17%	3.04%	8.80%	3.93%
FTSE	1.92%	-0.07%	-0.89%	-1.92%
HANG SENG	-2.09%	-7.79%	-8.35%	-8.36%
DAX	10.18%	2.03%	1.93%	12.63%
NASDAQ	11.25%	3.14%	11.10%	32.57%

Source: Investing.com

as of 30th Nov 2023

Sectoral Performance

On the sectoral front, all the sectoral indices (BSE) witnessed a great upward momentum in the month of Nov-23 led by positive global macros and stable fed rates. The renewable energy theme can be seen playing through this year as India is strongly focusing on achieving net zero emissions by 2070. EV theme should be looked as Indian Government is aggressively promoting electric mobility. The table shows the top 3 and bottom 3 sector performances in Nov 2023:

TOP 3 (%)	1M	3M	6M	1Y
S&P BSE Oil & Gas	12.51%	9.94%	13.16%	-0.29%
S&P BSE Power	11.16%	12.50%	28.00%	4.72%
S&P BSE Healthcare	10.92%	8.98%	29.09%	26.85%
BOTTOM 3 (%)	1M	3M	6M	1Y
S&P BSE FMCG	3.58%	3.01%	5.03%	15.93%
S&P BSE IT	6.77%	5.59%	13.62%	8.90%
S&P BSE Cons. Dur.	7.42%	6.67%	16.17%	13.55%

Source: BSE

as of 30th Nov 2023

• Important Events

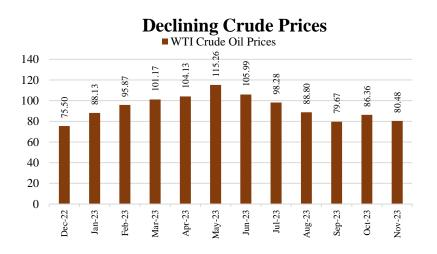
- 1- The Reserve Bank left its key interest rate unchanged for the 5th straight meeting, signaling that price stability remained its primary objective. The RBI raised GDP growth forecast for FY24 to 7% from 6.5% and the CPI inflation forecast for FY24 was retained at 5.4 percent. RBI kept repo, reverse repo rate at similar level at 6.50% and 3.35% respectively. The Main focus of central bank remained at bringing the inflation rate at 4%.
- 2- GST Revenue collection for November 2023, at ₹1, 67,929 lakh crore records highest growth rate of 15% Y-o-Y, which is led by the festive season and improved macro-economic conditions.
- 3- Coal production and dispatch from captive and commercial coal blocks has shown a remarkable growth during the period of April to November 2023. The total coal production from captive & commercial coal mines during the period 1st April 2023 to 30th November 2023 was around 83.90 MT, while the total coal dispatch was 89.67 MT indicating a y-o-y growth of 24% and 31% respectively, from the same period of FY 2022-23.
- 4- India's economy expanded 7.6% in the September quarter from a year earlier, exceeding expectations as manufacturing posted strong growth and investments gathered pace. Private consumption was tepid while a patchy monsoon dented farm growth.

as of 30th Nov 2023

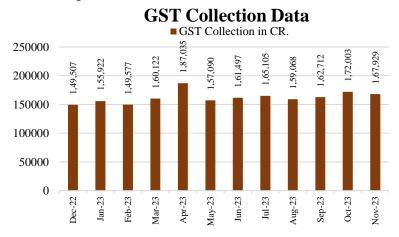
Monthly Update

November 2023

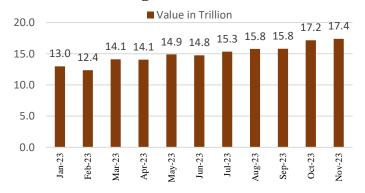
2- Economic Developments:



Source: Investing.com



Source: GST Council



Increasing UPI Transactions

Source: NPCI



BROKING | INVESTMENT BANKING | RESEARCH | DISTRIBUTION | DEPOSITORY | PMS

- a) India has observed the highest ever UPI Transaction in the month of Nov 2023 with more than 17.4 lakh crore of transaction. Count of banks associated with the UPI has also increased to 505 from 492 in September 2023.
- b) RBI increased the risk weight on consumer credit for banks and NBFCs to 125% from 100% which means now bank has to keep additional buffer of capital for granting the loans which will ultimately increase the borrowing cost but ensures the solvency of the banks and NBFCs.

3-Market Outlook:

- 1. Strong macroeconomic fundamentals including reducing inflation, steady growth momentum, FII & DII inflows with robust retail involvement, and increasing foreign currency reserves support the positive outlook for India's economy. The continuous capex cycle and higher government expenditure on infrastructure are two more factors propelling India's economy's growth.
- 2. Following its most recent meeting, the Federal Reserve declared that it would maintain the Federal Funds Rate at its current range of 5.25% to 5.50%. This is the second meeting in a row that the central bank has decided to keep monetary policy as it is, going forward it is expected that the Fed will have enough clarity about the downturn to cut rates for the first time in March 2024.
- 3. India's macroeconomic prognosis for FY24 is bright and is bolstered by strong domestic fundamentals. The demand for investments is rising in addition to private spending.
- 4. India's energy-mix strategies include a larger shift toward clean energy alternatives, increased manufacturing capacities, energy use efficiency and a policy push for Hydrogen including production-linked incentives and India mission of achieving a non-fossil fuel energy capacity of 500 GW by 2030 clearly speaks that power sector will be in focus for years to come.
- 5. Overall we are bullish on Indian Economy due to above mentioned factors. We recommend investors to hold a well-diversified portfolio with balanced exposure to strong growth businesses across different sectors and cap curve.

November 2023



BROKING | INVESTMENT BANKING | RESEARCH | DISTRIBUTION | DEPOSITORY | PMS

4-Our Portfolio Management Services:

Strategy 1: DREAM

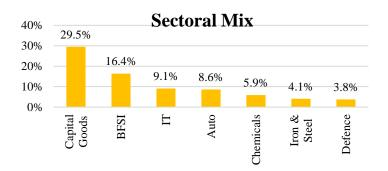
- Investments in equities cash segment with a mix of stable and growth-oriented companies having strong fundamentals.
- Our Multi-cap strategy rests on two pillars- Steady picks for large cap for resilience, stability, and long-term wealth and Growth for Small & Mid-caps for capturing new opportunities & potential multi-baggers.
- In order to minimize concentration risks, we believe in sector diversification. This has also resulted in achieving outstanding results by outperforming the markets by capturing opportunities across the board.
- We make dedicated efforts to find attractively valued firms with sustainable business models to capture new and dynamic opportunities.

Performance as on 30th Nov 2023:

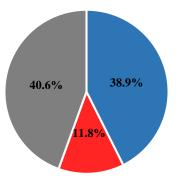
	3M	6M	1Y	3Y	Since inception (CAGR)	Since Inception (Absolute)
HEM PMS	7.23%	26.38 %	34.25%	28.25%	28.07%	152.42%
BSE 500	5.94%	13.50%	11.95%	18.74%	19.11%	92.41%

Inception date: 4th March, 2020. Returns presented are not verified by SEBI

Sectoral Mix as of 30th Nov 2023



Market Capital Diversification



Large Cap Mid Cap Small Cap

Our Top 10 Holdings in DREAM

Agarwal Industrial Corporation Ltd.	Tata Motors Ltd.
SBI Ltd.	HAL
ICICI Bank Ltd.	Titagarh Wagons Ltd.
Carysil Ltd	HDFC Bank Limited
Caplin Point Laboratories	Deepak Fertilizers and
Ltd.	Petrochemicals

Strategy 2: IRSS

1- Niche SME & Small Cap based PMS launched in February.

2- We came No. 1 in India according to PMS Bazaar by delivering 34% returns in FY23.

3- Exclusive selection of potential multi baggers from SME & Small cap space.

4- It is a high risk & high return strategy and therefore suitable for investors having high risk appetite

Performance as on 30th Nov 2023:

	3M	6M	1Y	Since inception (CAGR)
HEM IRSS	5.03%	36.14%	46.77%	50.10%
S&P BSE 500	5.94%	13.50%	11.95%	11.26%

Inception Date: 18th Feb 2022.Returns presented are not verified by SEBI. Please read Disclaimer and T&C before investing.





BROKING | INVESTMENT BANKING | RESEARCH | DISTRIBUTION | DEPOSITORY | PMS

Disclaimer:

All opinions, figures, charts/graphs, estimates and data included in this document are as on date and are subject to change without notice. While utmost care has been exercised while preparing this document, Hem Securities Limited does not warrant the completeness or accuracy of the information and disclaims all liabilities, losses and damages arising out of the use of this information. No content of this material including the performance related information is verified by SEBI nor has SEBI Certified the accuracy or adequacy of the same. No part of this document may be duplicated in whole or in part in any form and/or redistributed without prior written consent of the Hem Securities Limited. Readers should before investing in the Strategy make their own investigation and seek appropriate professional advice. Investments in Securities are subject to market and other risks and there is no assurance or guarantee that the objectives of any of the strategies of the Portfolio Management Services will be achieved. Clients under Portfolio Management Services are not being offered any guaranteed/assured returns. Past performance of the Portfolio Manager does not indicate the future performance of any of the strategies. The name of the Strategies do not in any manner indicate their prospects or return. The investments may not be suited to all categories of investors. Neither Hem Securities Limited (HSL), nor any person connected with it, accepts any liability arising from the use of this material. The recipient of this material should rely on their investigations and take their own professional advice. While we endeavor to update on a reasonable basis the information discussed in this material, there may be regulatory, compliance, or other reasons that prevent us from doing so. The Portfolio Manager is not responsible for any loss or shortfall resulting from the operation of the strategy. Recipient shall understand that the aforementioned statements cannot disclose all the risks and characteristics. The recipient is requested to take into consideration all the risk factors including their financial condition, suitability to risk return, etc. and take professional advice before investing. As with any investment in securities, the value of the portfolio under management may go up or down depending on the various factors and forces affecting the capital market. For tax consequences, each investor is advised to consult his/her own professional tax advisor. Distribution Restrictions - This material should not be circulated in countries where restrictions exist on soliciting business from potential clients residing in such countries. Recipients of this material should inform themselves about and observe any such restrictions. Recipients shall be solely liable for any liability incurred by them in this regard and will indemnify HSL for any liability it may incur in this respect. Securities investments are subject to market risk. Please read disclosure document carefully before investing.

Portfolio Management Services | Regn No. PMS INP 000006794